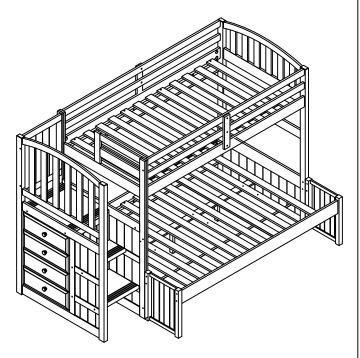
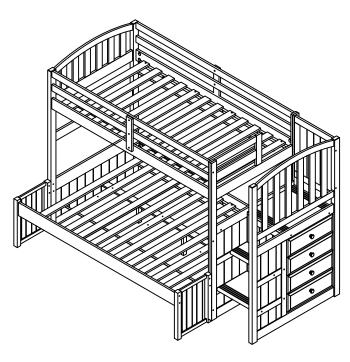
ASSEMBLY INSTRUCTIONS #840 ARCH MISSION STAIR WAY WITH EXTENSION KIT

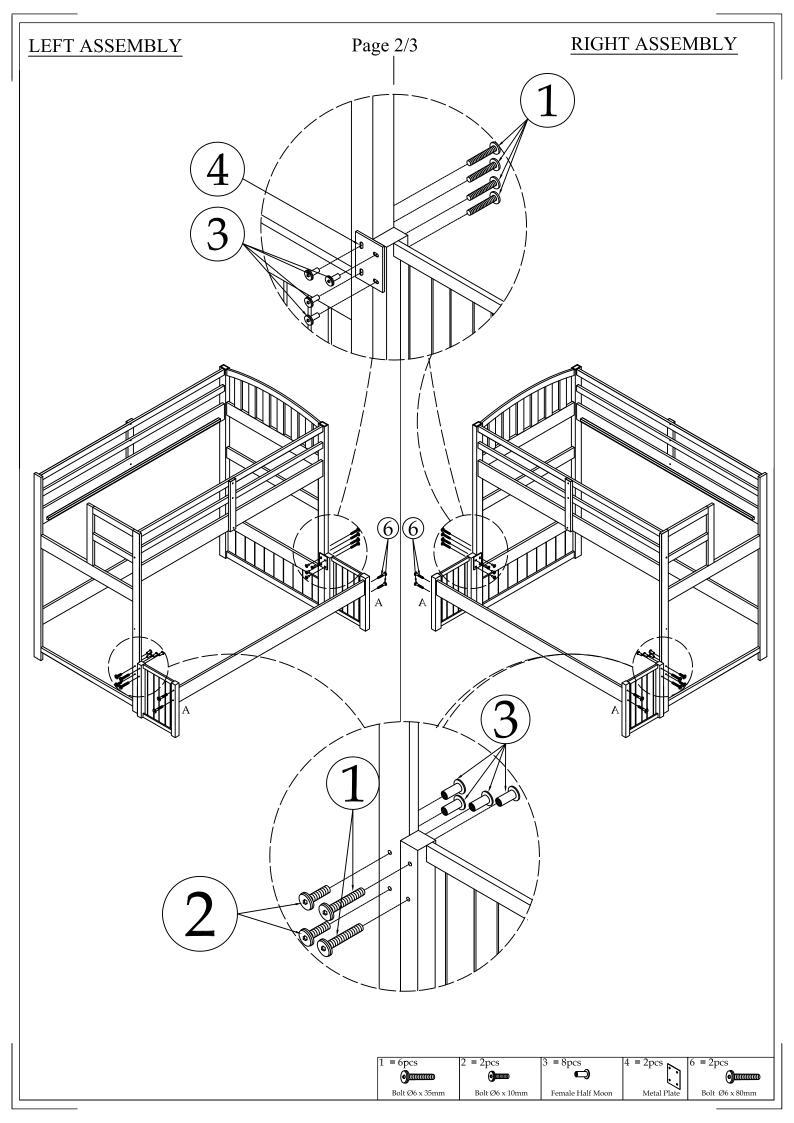
LEFT ASSEMBLY

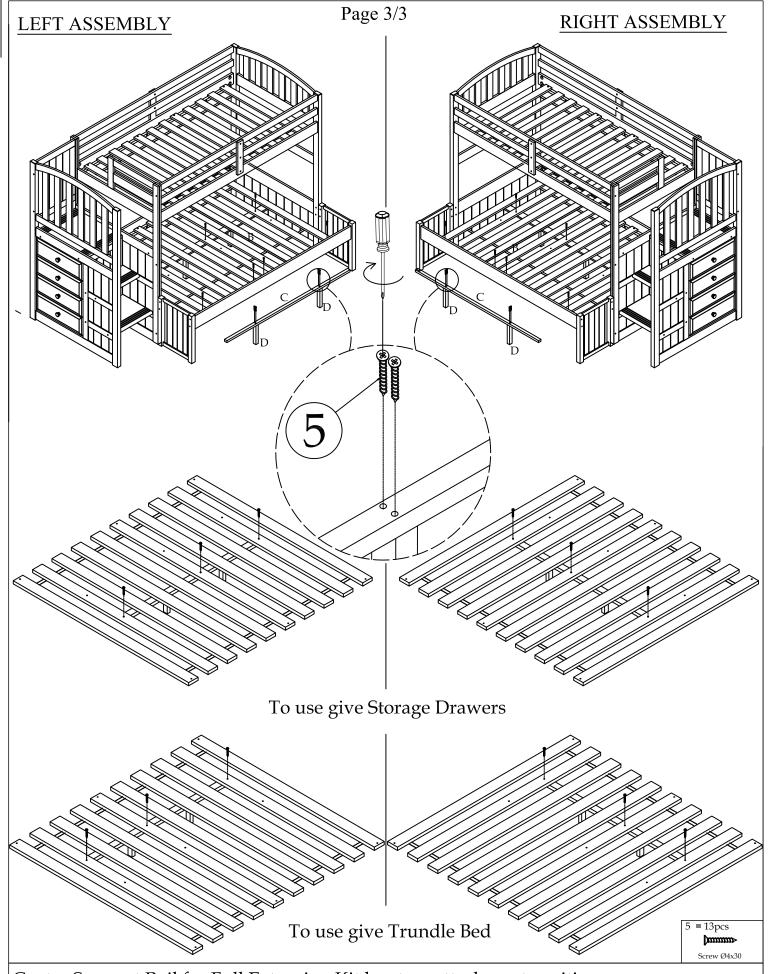


RIGHT ASSEMBLY




No.	Part List		Qty	No.	Hardware List		Qty
A		HB/FB Extension	2pcs	1		Bolt Ø6 x 35mm	6pcs
В		Slat Roll	1set	2		Bolt Ø6 x 10mm	2pcs
C		Support Rail	1pc	3		Female Half Moon	8pcs
D		Support Leg	2pcs	4	000	Metal Plate	2pcs
				5	[]mmmm>	Screw Ø4x30	13pcs
				6		Bolt Ø6 x 80mm	2pcs






Center Support Rail for Full Extension Kit has two attachment positions:

- 1) For use with Storage Drawers (Support is in the center of the Slats).
- 2) For use with a Trundle Bed (Support is toward the back end of the Slats).
- 3) Either position can be used if you do not plan to use either a Trundle or Storage Drawers.





Center Support Rail for Full Extension Kit has two attachment positions:

- 1) For use with Storage Drawers (Support is in the center of the Slats).
- 2) For use with a Trundle Bed (Support is toward the back end of the Slats).
- 3) Either position can be used if you do not plan to use either a Trundle or Storage Drawers.